

# Lesson 1: The Water Crisis

# **Student Materials**

#### Contents

- The Water Crisis: Student Data Worksheet
- Fine Filters Initial Ideas: Student Worksheet
- The Water Crisis: Student Quiz



### Water Crisis: Student Data Worksheet

#### Directions

Using the graphs and maps, answer the following questions. This activity will give you the opportunity to interpret some of the graphs and maps that you'll see during the Water Crisis slide presentation during class.

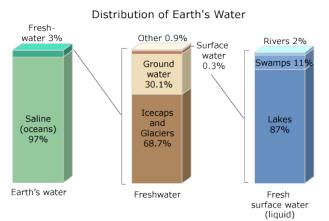


Figure 1. Distribution of earth's water.

- 1. According to the bar graphs in Figure 1, what percentage of the world's water is fresh water?
- 2. What do these three divided bar graphs tell you about **where** the Earth's fresh water resides?

Physical water scarcity refers to the lack of water to meet domestic, industrial, and agricultural needs. Areas of physical water scarcity are shown in red on the map in Figure 2 below. Economic water scarcity means that an area or country has insufficient financial resources to deliver safe, clean water to those areas that need it for drinking or agriculture. Areas of economic water scarcity are shown in orange in Figure 2.

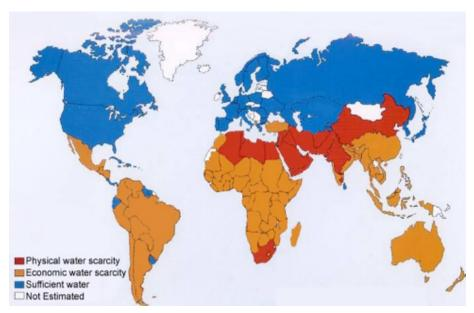


Figure 2. Global map of water scarcity in 2006.

## 

Answer questions 3-8 based on information from the map in Figure 2.

2. Name the countries or global areas that are experiencing physical water scarcity.

3. What would you predict the climate to be in these areas and why?

4. Name the countries or global areas that are experiencing economic water scarcity.

5. Name the countries or global areas that are **not** experiencing any water scarcity.

.

6. What do you predict the difference in per capita income (average income per person) would be between regions with plenty of water and regions with economic water scarcity?

7. The southwestern United States is typically characterized as having a dry, arid climate. Why might this region be shown as having plenty of water even if it is dry and arid?

When water is taken from a natural source for human use, it is called "water withdrawal." However, a country can never withdraw all of the fresh water that is theoretically available within its borders. Much of it is seasonal, or part of flood runoff, or rain that cannot possibly all be captured. Countries that withdraw a high percentage of their available fresh water are said to be under "freshwater stress" and are in danger of becoming considered "water scarce." In the map in Figure 3, the light orange represents mild freshwater stress and the darker orange represents extreme fresh water stress. Blue areas are considered to be free from freshwater stress.

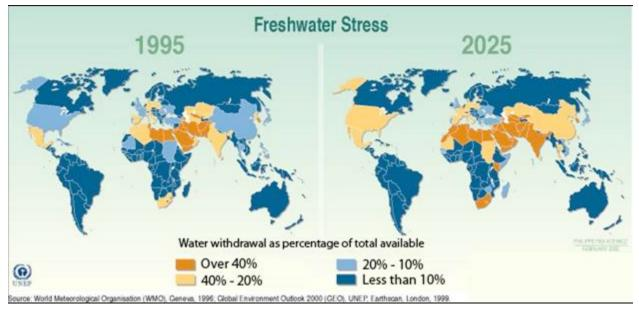


Figure 3. Global map of freshwater stress, 1995 and 2025 (predicted).

8. Compare the two maps above, showing freshwater stress from the year 1995 and projected to the year 2025. What are the changes that you see happening in which areas?

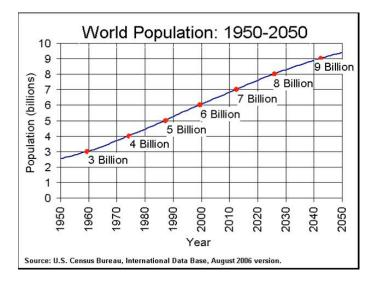


Figure 4. World population from 1950 to 2050 (predicted).

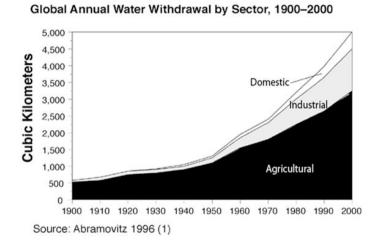


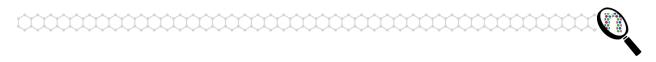
Figure 5. Global annual water withdrawal by sector, 1900-2000.

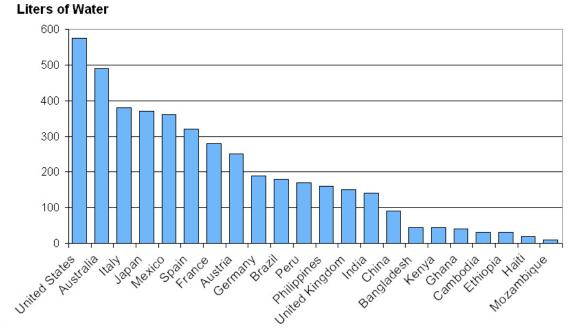
9. In Figure 4, what trend do you see in for the global population?

10. What would you predict the global population to be in 2060? Justify your prediction.

- 11. According to the graph in Figure 5, which sector uses the most water?
- 12. Which sector uses the least amount of water?

13. How does the trend in water consumption (Figure 5) compare to the trend in population (Figure 4) for the time period 1950-2000?






Average Daily Water Use Per Person (1998-2002) For Selected Countries

Figure 6. Average daily water use per person for selected countries, from 1998 to 2002.

14. According to Figure 6, which countries consume the most water?

15. Which countries consume the least water?



Average Wealth (Purchasing Power Per Person in 2005) For Selected Countries

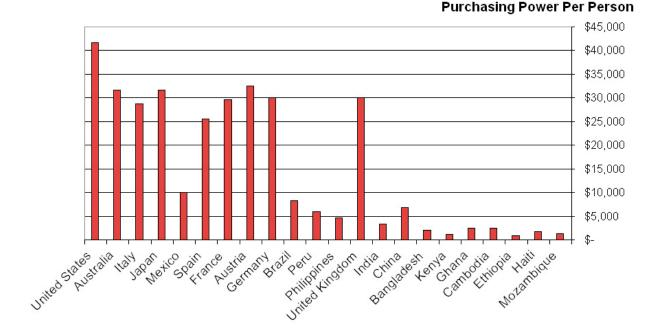


Figure 7. Average wealth for selected countries (purchasing power by person in 2005).

Answer questions 16-19 based on information from the graph in Figure 7.

- 16. How many countries have an average per person purchasing power of less than \$10,000?
- 17. How many countries have an average per person purchasing power of more than \$25,000?
- 18. How many countries have an average per person purchasing power of \$10,000-\$25,000?
- 19. What is the difference between the average per person purchasing power in the highest wealth country and the lowest wealth country?

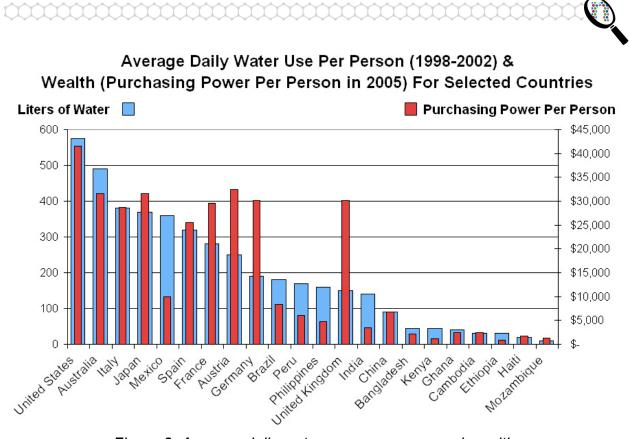


Figure 8. Average daily water use per person and wealth.

20. According to Figure 8, does there seem to be a relationship between a country's wealth and their average daily water consumption? If so, what is the relationship?

Iters Initial Ideas: Student Worksheet         estion below and then evaluate how confident you feel that each idea is true:         et a chance to see if and how your ideas have changed.         • important for life as we       How sure are you that this is true?         • important for life as we       Not Sure       Kind-of Sure         * Not Sure       Kind-of Sure       Very Sure	Name	Date		Period	po
Write down your initial ideas about each question below and then evaluate how confident you feel that each idea is true. At the end the nuit, we'll revisit this sheet and you'll get a chance to see if and how your ideas have changed.       It each idea is true?       End of Unit         I. Why are water's unique properties so important for life as we know if?       How sure are you that this is true?       End of Unit         I. Why are water's unique properties so important for life as we know if?       Not Sure kind-of Sure very Sure       End of Unit         I. How do we make water safe to drink?       How sure are you that this is true?       End of Unit         I. How can nanotechnology help provide unique solutions to the water safe solutions to the water shortage?       Not Sure kind-of Sure very Sure kind-of Sure very Sure       Evaluation         I. How water shortage?       How sure are you that this is true?       End of Unit water shortage?       End of Unit water shortage?       End of Unit water are you that this is true?       End of Unit water shortage?         I. Can we solve our global water shortage problems? Why or why not sure are you that this is true?       End of Unit not?       End of Unit not?         I. Can we solve our global water shortage problems? Why or why not sure are you that this is true?       End of Unit not?       End of Unit not?         I. Can we solve our global water shortage problems? Why or why not sure are you that this is true?       End of Unit not?       End of Unit not?	Fine Filters Initial Ideas: 9	student W	orksheet		
Why are water's unique properties so important for life as we how sure are you that this is true?       How sure are you that this is true?         know it?       Not Sure       Kind-of Sure       Very Sure         How do we make water safe to drink?       How sure are you that this is true?       Not Sure       Kind-of Sure       Very Sure         How do we make water safe to drink?       Not Sure       Kind-of Sure       Very Sure       Not Sure       Very Sure         How can nanotechnology help provide unique solutions to the water shortage?       Not Sure       Kind-of Sure       Very Sure         Mater shortage?       Not Sure       Kind-of Sure       Very Sure       Not Sure       Very Sure         Can we solve our global water shortage problems? Why or why Not Sure       Not Sure       Kind-of Sure       Very Sure         not?       Not Sure       Kind-of Sure       Very Sure       Very Sure	Write down your initial ideas about each question below and then evalus the unit, we'll revisit this sheet and you'll get a chance to see if and how	te how confider your ideas have	nt you feel that e changed.	each idea is tr	ue. At the end c
How do we make water safe to drink?     How sure are you that this is true?       How do we make water safe to drink?     How sure are you that this is true?       Not Sure     Kind-of Sure     Very Sure       How can nanotechnology help provide unique solutions to the water shortage?     How sure are you that this is true?       How can nanotechnology help provide unique solutions to the water are you that this is true?     Not Sure       Kind-of Sure     Very Sure       Not Sure     Not Sure       Sure     Kind-of Sure       Not Sure     Not Sure	1. Why are water's unique properties so important for life as we know it?	How sur Not Sure	e <mark>are you that thi</mark> Kind-of Sure	is is true? Very Sure	End of Unit Evaluation
How do we make water safe to drink?       How sure are you that this is true?         Not Sure       Kind-of Sure       Very Sure         How can nanotechnology help provide unique solutions to the       How sure are you that this is true?       Not Sure         Not Sure       Not Sure       Kind-of Sure       Very Sure         Anot can nanotechnology help provide unique solutions to the       How sure are you that this is true?       Not Sure         Not Sure       Kind-of Sure       Very Sure       Very Sure         Can we solve our global water shortage problems? Why or why       How sure are you that this is true?       Not Sure         Of Sure       Not Sure       Yind-of Sure       Very Sure         Of Sure       Not Sure       Not Sure       Yery Sure         Not Sure       Not Sure       Yery Sure       Yery Sure					
How can nanotechnology help provide unique solutions to the Water shortage?       How sure are you that this is true?         Water shortage?       Not Sure       Kind-of Sure       Very Sure         Can we solve our global water shortage problems? Why or why Not Sure       How sure are you that this is true?       Not Sure         Not Sure       Kind-of Sure       Very Sure       Very Sure         Not Sure       Kind-of Sure       Very Sure       Not Sure         Not Sure       Kind-of Sure       Very Sure       Not Sure         Not Sure       Not Sure       Not Sure       Very Sure	2. How do we make water safe to drink?	How sur Not Sure	e are you that thi Kind-of Sure	is is true? Very Sure	End of Unit Evaluation
How can nanotechnology help provide unique solutions to the water shortage?       How sure are you that this is true?         water shortage?       Not Sure       Kind-of Sure       Very Sure         Not Sure       Kind-of Sure       Very Sure       Not Sure       Very Sure         Can we solve our global water shortage problems? Why or why not Sure       Not Sure       Kind-of Sure       Very Sure         not?       Not Sure       Kind-of Sure       Very Sure       Very Sure					
water shortage?       Not Sure       Kind-of Sure       Very Sure         Reading the shortage problems?       Not Sure       Not Sure       Very Sure         Reading the solve our global water shortage problems?       My or why       How sure are you that this is true?         Not?       Not Sure       Kind-of Sure       Very Sure	How can nanotechnology help provid	How sur	e are you that thi	is is true?	End of Unit
Can we solve our global water shortage problems? Why or why       How sure are you that this is true?         not?       Not Sure       Kind-of Sure       Very Sure	water shortage?	Not Sure	Kind-of Sure	Very Sure	Evaluation
Not Sure     Kind-of Sure		How sur	e are you that thi	is is true?	End of Unit
	not?	Not Sure	Kind-of Sure	Very Sure	Evaluation

NanoSense



Name

Date

Period

### The Water Crisis: Student Quiz

Write down your ideas about each question below.

- 1. What does it mean to have "clean fresh drinking water"?
- 2. Explain the term "water scarcity."
- 3. Does water scarcity have an impact on human health? If so, what are some of the consequences?

4. Describe three reasons why some nations are experiencing a scarcity of clean drinking water.

5. Why is the water scarcity problem projected to increase?

6. Which sector—domestic, industrial, or agriculture—consumes the most water?